

BINY BOX 2™

DCWéditions
PARIS



Wall lamp | *Applique*

Material: Steel
Matériaux: Acier

Net weight | Poids net : 1,5kg

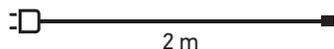
Packaging: 350 x 155 x 135 mm

CLI - MODULE LED 10W
100 - 240 V - 700mA

Switch or no switch |
Avec ou sans interrupteur
Cabled version on request |
Version câblée sur demande

OPTION

Electric cord 2 m with switch and Schuko plug |
Cordon d'alimentation 2 m avec interrupteur et fiche Schuko



IP20   

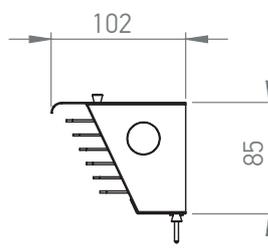
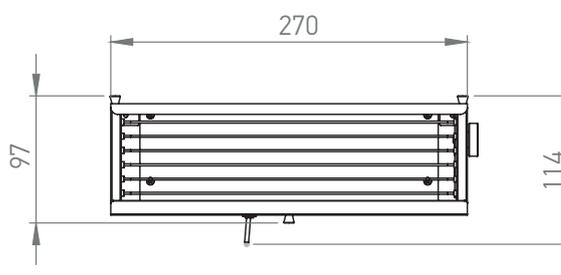
BL : Mat black | *Noir mat*
WH : Mat white | *Blanc mat*
SW : Switch | *Interrupteur*

DCWéditions

71 rue de la Fontaine au Roi
75011 Paris – France
+33 (0)1 40 21 37 60
sales@dcwe.fr

TECHNICAL SHEET / FICHE TECHNIQUE

BINY BOX 2



FINISHES / FINITIONS



BINY BOX 2
BL-BL



BINY BOX 2
BL-WH



BINY BOX 2
WH-WH



BINY BOX 2
SW-BL-BL



BINY BOX 2
SW-BL-WH



BINY BOX 2
SW-WH-WH